

## For this activity you will need:

- Print outs of the leaves template (included in this document)
- Colouring pens, pencils, crayons or paints
- String
- Scissors
- Hole punch

# **Instructions:**

- 1. Let your little explorer(s) get creative and colour in the leaves with pens, pencils, crayons or paint
- 2. Supervise and help them to cut out the templates
- **3.** Supervise and help them to punch two holes in one end of the leaves
- **4.** Thread the leaves through string and your leaf garland is complete!



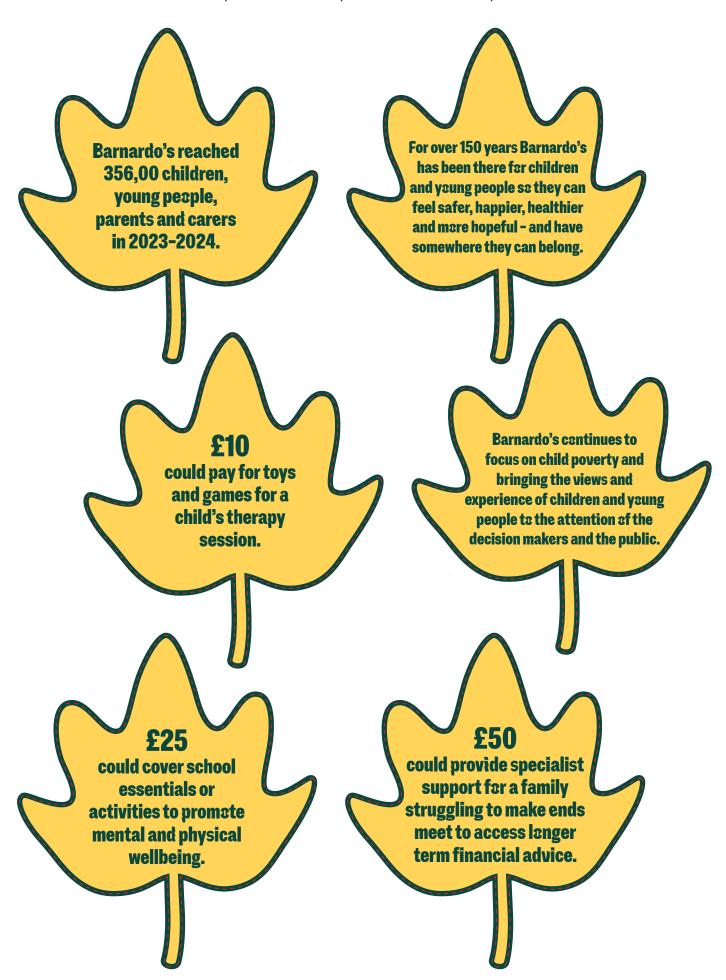




In aid of

### Leaf template one

Supervise and help to cut out the template



## Leaf template two

Supervise and help to cut out the template

Barnardo's reached 356,00 children, young people, parents and carers in 2023-2024. For over 150 years
Barnardo's has been
there for children
and young people
so they can feel
safer, happier, healthier
and more hopeful - and
have somewhere
they can belong.

£10
could pay for
toys and games
for a child's
therapy session.

Barnardo's cantinues
to focus on child
poverty and
bringing theviews
and experience
of children and young
people to the attention
of the decision makers
and the public.

£25
could cover
school essentials
or activities
to promote mental
and physical
wellbeing.

could provide specialist support for a family struggling to make ends meet to access longer term financial advice.

### Leaf template three

Supervise and help to cut out the template




## Leaf template four


Supervise and help to cut out the template




**Leaf template one – without copy**Supervise and help to cut out the template



**Leaf template two – without copy**Supervise and help to cut out the template



**Leaf template three – without copy**Supervise and help to cut out the template



**Leaf template four – without copy**Supervise and help to cut out the template

